


# The Toymakers @ tymkrs.com Questions? Please contact us: feedback@tymkrs.com

### **DATASHEET**



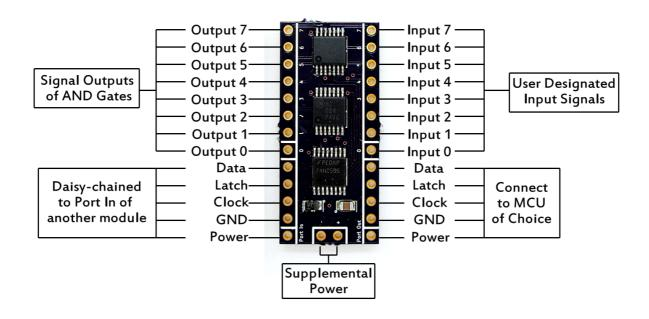
## **AND8 Module**

**Data Gating Module** 

The AND8 Module is a data gating module that uses AND gates capable of gating 8 incoming signals.

- Kit Type: SMT kit with minimal throughhole soldering
- Function: Allows the user to simultaneously gate 8 incoming signals via an AND gate and serial to parallel shift register.
- Uses 3 pins, VCC, and GND on the MCU to send serial data to the shift register
- Can be used in gating digital or analog signaling.

### **KIT CONTENTS**



### **Contents of the AND8 Module:**

- AND8 printed circuit board (33.12 x 15.34 x 1.60mm) reflowed for you already
- 2 1x13 male headers

### **Electrical Components:**

Reference	Quantity	Туре	Value
U1	1	Logic Gate, 14-TSSOP	AND - MC74HCT08A
U2	1	Logic Gate, 14-TSSOP	AND - MC74HCT08A
U3	1	Parallel to Serial Shift Register	74HC595
C1	1	Capacitor, 25V	10.0 uF
C2	1	Capacitor, 16V	0.1 uF

### 75HC595 Shift Register Maximal Operating Conditions

Datasheet: http://www.nxp.com/documents/data\_sheet/74HC\_HCT595.pdf

Parameter	Maximal Ratings	Unit
Supply Voltage	-0.5 - +7.0	V
Operating Temperature	-40 to +125	°C
Output Current (Qn)	+/- 35 per pin	mA
Supply Current	70	mA

## **AND Gate Maximal Operating Conditions**

Datasheet: http://www.ic72.com/pdf\_file/m/9625.pdf

Parameter	Maximal Ratings	Unit
Supply Voltage	-0.5 – 7.0	V
DC Input Current, per Pin	+/- 20	mA
DC Output Current, per Pin	+/- 25	mA
DC Supply Current, Vcc and GND Pins	+/- 50	mA
Power Dissipation	450	mW
Storage Temperature	-65 to +150	°C
Output Current (Qn)	+/- 35 per pin	mA
Supply Current	70	mA

## **Recommended Operating Conditions**

Parameter	Ratings	Unit
DC Supply Voltage	2.0 - 6.0	V
Operating Temperature	-40 to +125	°C

### Tools and material required for assembly (not included with the kit):

- Soldering iron
- Solder


### User provided items required for intended function:

- 8 signals
- Microcontroller of choice


### Additional physical/electrical specifications:

- Printed Circuit Board size: 1.30 x 0.60 x 0.063" (33.12 x 15.34 x 1.60mm)
- PCB thickness: 0.063" (1.60mm), not including any components
- PCB thickness: 0.433" (11.0 mm), max height with headers.
- Headers are breadboard friendly.

### **Additional Picture:**



Kit Parts



Assembled PCB on Breadboard gating 8 555-based signals!

### **Use Instructions**

#### **Build Notes:**

- **Method of use:** Control of the AND8 by the microcontroller of choice requires at minimum Clock, Latch, Serial, and GND. Power and GND can come from the microcontroller or by way of the supplemental power header.
- Requirements: GND of the microcontroller should be connected to GND of the AND8 module. The voltage between the microcontroller and the NPN8 must also be the same. Ie. If your microcontroller runs off of 3.3V, your board needs to be powered with 3.3V. This is due to the comparator in the shift register which determines what a 1 and what a 0 is.
- Daisy-chaining: Multiple AND8s can be connected to each other. The Port Out of one AND8 can be connected to the Port In of another AND8. The microcontroller would still send the serial data to all chained AND8s.
- The output signals are determined by how your code controls the parallel-to-serial shift register 74hc595.

### **Example Code**

TERMS OF USE: MIT License

Permission is hereby granted, free of charge, to any person obtaining a copy of this software and associated documentation files (the "Software"), to deal in the Software without restriction, including without limitation the rights to use, copy, modify, merge, publish, distribute, sublicense, and/or sell copies of the Software, and to permit persons to whom the Software is furnished to do so, subject to the following conditions:

The above copyright notice and this permission notice shall be included in all copies or substantial portions of the Software.

THE SOFTWARE IS PROVIDED "AS IS", WITHOUT WARRANTY OF ANY KIND, EXPRESS OR IMPLIED, INCLUDING BUT NOT LIMITED TO THE WARRANTIES OF MERCHANTABILITY, FITNESS FOR A PARTICULAR PURPOSE AND NONINFRINGEMENT. IN NO EVENT SHALL THE AUTHORS OR COPYRIGHT HOLDERS BE LIABLE FOR ANY CLAIM, DAMAGES OR OTHER LIABILITY, WHETHER IN AN ACTION OF CONTRACT, TORT OR OTHERWISE, ARISING FROM, OUT OF OR IN CONNECTION WITH THE SOFTWARE OR THE USE OR OTHER DEALINGS IN THE SOFTWARE.